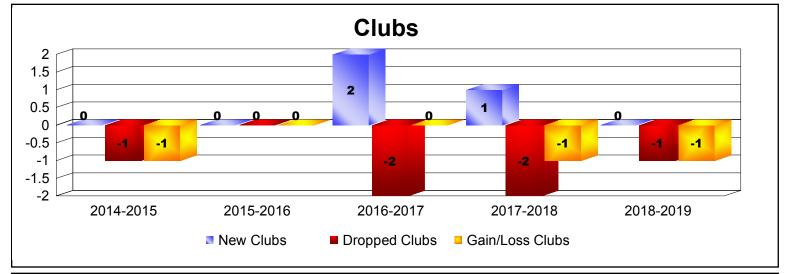
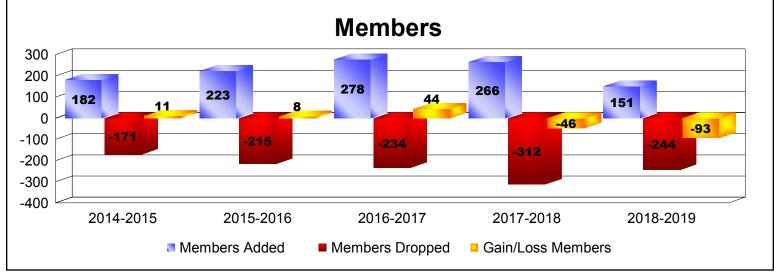
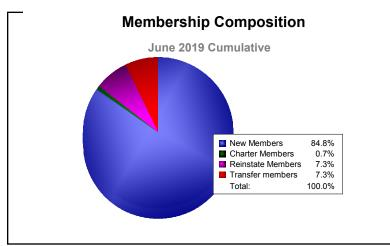
District 19 C

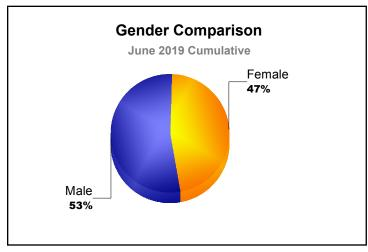
As of June 2019 Cumulative

Year	New Clubs	Dropped Clubs	Gain/ Loss Clubs	New Members	Charter Members	Reinstate Members	Transfer Members	Total Member Added	Total Members Dropped	Gain/ Loss Members
2014-2015	0	-1	-1	156	1	9	16	182	-171	11
2015-2016	0	0	0	194	2	12	15	223	-215	8
2016-2017	2	-2	0	186	65	14	13	278	-234	44
2017-2018	1	-2	-1	190	35	6	35	266	-312	-46
2018-2019	0	-1	-1	128	1	11	11	151	-244	-93
Average	1	-1	-1	171	21	10	18	220	-235	-15









MBR0065 Page 1 of 1 10/3/2019 3:06:57PM